City of Bethlehem, Pennsylvania

| APPLICATION FOR CERTIFICATE OF APPROPRIATENESS (COA) | |
|--|-----------------|
| Building address Alel F. Wall Still, Bith. Pa | -0 |
| Owner of building WM, Lew. MAN Phone | |
| Owner's email & mailing address | - |
| Applicant Jenny a. Ramos Phone | - |
| Applicant's email & mailing address and the second of the | |
| Street and Number City State Zip Code | |
| APPLICANT MUST ATTEND MEETING FOR CASE TO BE HEARD. USE THE CHECKLIST ON THE BACK OF THIS APPLICATION TO ENSURE YOUR SUBMISSION COMPLETE. | |
| Historic & Architectural Review Board – Application form, photographs, and drawings must be submitted by 12:00 Noc last Wednesday of the month in order to be placed on the agenda for the next meeting. | <u>n</u> on the |
| South Bethlehem & Mount Airy Historic Conservation Commission - Application form, photographs, and drawings submitted by 12:00 noon on the second Monday of the month in order to be placed on the agenda for the next meeting. | must be |
| 1. PHOTOGRAPHS - Photographs of your building and neighboring buildings must accompany your application. | |
| 2. TYPE OF WORK PROPOSED - Check all that apply. Please bring any samples or manufactures specifications for | |
| products you will use in this project. | |
| Trim and decorative woodwork Skylights | |
| Siding and Masonry Metal work | |
| Roofing, gutter and downspout Light fixtures | |
| Windows, doors, and associated hardware Signs | , |
| Storm windows and storm doors Demolition | |
| Shutters and associated hardwareOther <u>Recu Dide</u> Staus | |
| Paint (Submit color chips – HARB only) | |
| 3. DRAWINGS OF PROPOSED WORK - Required drawings must accompany your application. Please submit ONE | |
| ORIGINAL AND TEN (10) COPIES OF DRAWINGS, PHOTOGRAPHS, APPLICATION FORM, AND A! | JV |
| | 12 |
| SPECIFICATIONS All a discontinuo de la continuo della continuo de | |
| Alteration, renovation, restoration (1/4 or 1/8"=1'0" scale drawings required IF walls or openings altered.) | |
| New addition (1/4" or 1/8"=1'0" scale drawings: elevations, floor plans, site plan) | |
| New building or structure (1/4" or 1/8"=1'0" scale drawings: elevations, floor plans, site plan) | |
| Demolition, removal of building features or building (1/4" or 1/8"=1'0" scale drawings: elevation of remaining si | te |
| and site plan) | |
| A scale drawing, with an elevation view, is required for all sign submittals | |
| 4. DESCRIBE PROJECT – Describe any work checked in #2 and #3 above. Attach additional sheets as needed. | |
| Replace rear side stairs | |
| | |
| | |
| 5. APPLICANT'S SIGNATURE Honey a. Kancus DATE: Ally, 23, 2018 | > |



NOWESS:

266 E. WALL ST., BETHLEHEM PA
NY STAIR DETAIL
MISCELLANEOUS: approximate only 81081

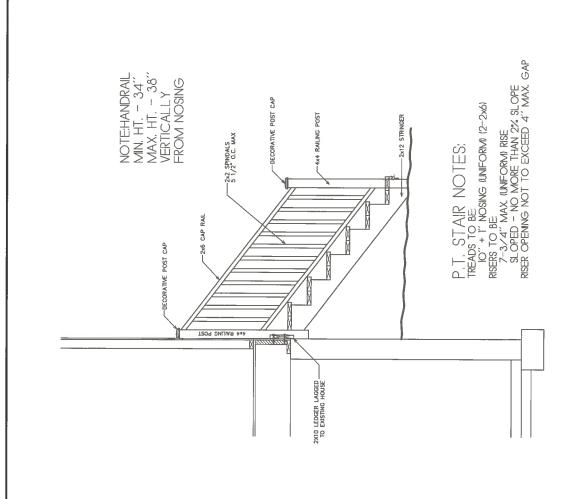
and/or felld variations

and subject to on-site All dimensions, locations and achematics are


SCALE: 1/2"=1'
DATE: 6/26/18
DRAWN BY: NDJ
REVISIONS:


SHEET #




















10/30/2018 IMG_2352.jpg



10/30/2018 IMG_2354.jpg

